



About JZCP

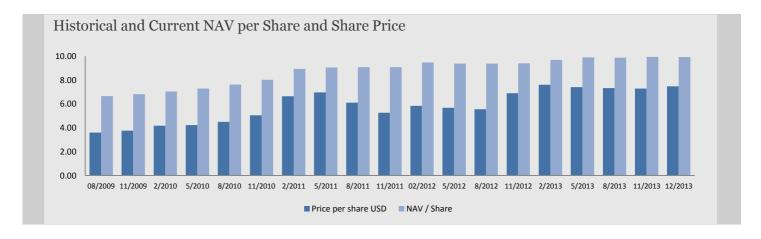
JZCP is a London listed private equity fund which invests in high quality US and European micro cap companies. It receives investment advice from Jordan/Zalaznick Advisers, Inc. ("JZAI"), which works with the existing management of micro cap companies to help build better businesses, create value and deliver strong returns to investors.

Investment Objective

JZCP seeks to create a portfolio of investments in businesses in the United States and Europe, providing a superior overall return comprised of a current yield and significant capital appreciation.

Recent Events

- In December 2013, JZCP invested \$5.8 million in real estate in Brooklyn, NY.
- On 16 December 2013, JZCP invested an additional \$1.2 million in Monti Eligibility & Dental Solutions, Inc. and the Monti Group, Inc. (MEDS).



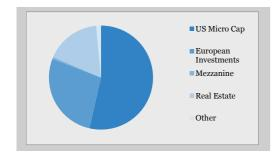
Company Summary	У	
		Zero Dividend
		Preference
	Ordinary Shares	("ZDP") Shares
Number of Shares	65,018,607	20,707,141
NAV (\$000's) in USD	\$645,937	n/a
NAV per Share in USD	\$9.93	n/a
NAV per Share in GBP	£6.00	n/a
ZDP Value (£000's) in GBP	n/a	£63,227
ZDP Value per Share	n/a	£3.05 (1)
Quoted Market Price		
(End of Month) in GBP	£4.51	£3.33
Market Capitalization		
(\$000's) in GBP	£293,494	£68,986
Quoted Market Price		
(End of Month) in USD	\$7.48 (2)	n/a
Market Capitalization		
(\$000's) in USD	\$486,099 (2)	\$ 114,258 (2)
Premium / (Discount)		
to NAV per Share	(24.7%)	n/a
Premium / (Discount)		
to ZDP Value per Share	n/a	9.1%
Currency in quotation	GBP	GBP
Ticker	JZCP	JZCN

	Investment		
Type Value \$(3)			Total
Factor Energia, S.A. Europe	ean Investments	71,944	10%
Safety Insurance Group, Inc.	Listed Equities	64,926	9%
Greenpoint	Real Estate	32,741	5%
Accutest Holdings, Inc.	US Micro Cap	30,082	4%
Dental Services Group, Inc.	US Micro Cap	29,628	4%
Grupo Ombuds Europe	ean Investments	27,734	4%
Milestone Aviation Group Limited	US Micro Cap	23,285	4%
Amptek, Inc.	US Micro Cap	22,936	3%
TWH Water Treatment Ind, Inc.	US Micro Cap	22,572	3%
MedPlast Holdings, Inc.	US Micro Cap	19,340	3%
Top 10 Holdings (Ex. Cash & E	quivalents)	\$345,188	49%
Remaining Holdings (Ex. Cash & E	quivalents)	\$361,452	51%
Total Holdings (Ex. Cash & Eq	uivalents)	\$706,640	100%

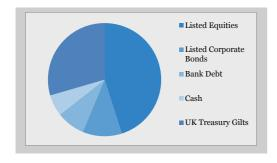




Summary of Portfolio



Total Private Investments			
	Number	Fair Value \$(3)	% to Total
• US Micro Cap	34	324,844	43%
 European Investments 	9	166,245	22%
 Mezzanine 	3	3,704	0%
• Real Estate	10	108,338	14%
• Other	4	9,572	1%
Total	60	\$612,703	80%



Total Listed Investments (including Cash & Equivalents)					
	Number	Fair Value $\$_{(3)}$	% to Total		
• Listed Equities	2	65,853	9%		
 Listed Corporate Bonds 	1	16,280	2%		
Bank Debt	1	11,804	2%		
• Cash		8,976	1%		
 UK Treasury Gilts 		43,051	6%		
Total	4	\$145,964	20%		

Total Investments Assets (including Cash & Equivalents)				
	Number	Fair Value \$(3)	% to Total	
Total	64	\$758,667	100%	

Share growth



Contacts

Manager

Jordan/Zalaznick Advisers, Inc. 9 West 57th Street 33rd Floor New York, NY 10019

Auditor

Ernst & Young LLP PO Box 9 Royal Chambers St. Julian's Avenue St. Peter Port Guernsey, GY1 4AF

Registrar

Equiniti Limited Aspect House Spencer Road Lancing West Sussex, BN99 6ZX

Administrator

Northern Trust International Fund Administration Services (Guernsey) Limited Trafalgar Court Les Banques St. Peter Port

If you want more information regarding JZCP, please call Tom Willetts at FTI Consulting on +44 (0)20 7269 7175.

Disclaimer

This Monthly Fact Sheet updates as of 31 December 2013 various information as to JZCP and its investment portfolio available from third parties whilst continuing as of 30 November 2012 the valuations shown above (and as included in the NAV) for Micro-Cap and unquoted Unaffiliated Mezzanine investments as reported in the Interim Management Statement issued 19 December 2013. Before making investment decisions, investors should consider that the value of JZCP's investments, and the income from them, may go down as well as up and is not guaranteed; that the market price for JZCP shares, depending on supply and demand, may trade at a discount to NAV; and that past performance cannot be relied upon as a guide to future performance. Investors should also consult with their own independent financial and tax advisers when making investment decisions. Although issued and approved by JZCP, this Monthly Fact Sheet does not constitute a solicitation or advice to buy or sell any security.

Footnotes

- (1) Represents accreted balance as of 31 December 2013.
- (2) Assumes an exchange rate as of 31 December 2013 of \$1.66 to £1.00.

Guernsey, GY13QL

(3) USD in thousands.